







kitchen

CONDENSATE REMOVAL PUMP

Designed to take the heat! Extra quick & easy to fit, the Kitchen all-in-one boiler pump is designed to be fitted beneath domestic gas boilers and furnaces.





12L/h max. flow



10m max. rec. head (flow rate 4L/h)



21dB(A)

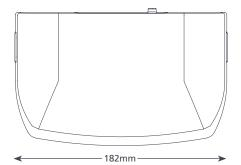
KEY FEATURES

- Compact & discreet
- Mounts under boiler
- Quiet operation
- Clear removable reservoir

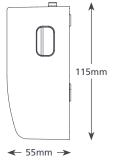
SUITABILITY

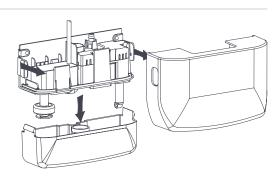
- Up to 30kW / 102,000Btu/h with condensate PH value >2.7
- ✓ Perfect for... Domestic gas fired condensing boilers & furnaces



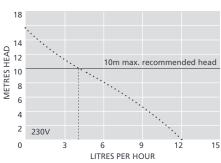


KITCHEN BOILER SPECIFICATIONS





Max. flow	12L/h @ 0 head
Max. rec. head	10m
Tank capacity	0.5L
Sound level@1m	21dB(A)
Power supply	230V AC 50-60Hz 0.1A*
Rated	Non continuous
Class	II appliance 🔲
Max. unit output	30kW / 102,000Btu/h
Max. water temp	60°C / 140°F
Inlet/outlet	27mm in, 6mm out
IP Protection	IPX1
Safety switch	3.0A Normally closed



SUGGESTED XTRA ACCESSORIES	
Part No.	
FP2038	
FP2620	
AX5100	

a look at our Aspen Xtra range

KITCHEN BOILER OPTIONS

Kitchen boiler pump

FP2948

* Other voltages available

IN THE BOX

Kitchen boiler pump (inc. 1.5m power cable) • 6m discharge tube (6mm ID) • Inlet adaptor for 22 & 28mm pipe • Pipe adaptor • Fixing kit • Install manual

Download manual at aspenpumps.com





Thermal protection

Fully potted Self priming



n/a



